

Model No: KC-LFLD-50

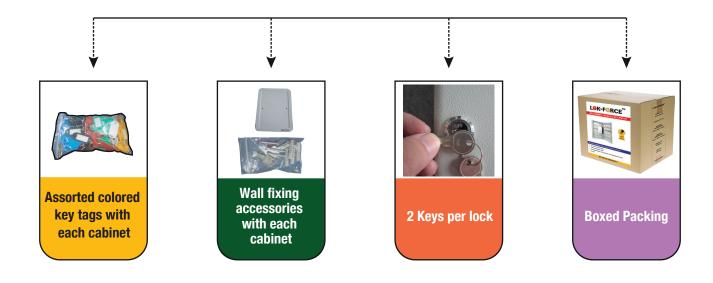
### Manufactured from SPCC cold rolled steel



## Heavy gauge steel construction cabinet

- > Scratch-resistant finish.
- > Full piano length hinge.
- > Fixed hooks.
- > 2 keys with each lock.

CABINET	CARTON
DIMENSIONS:	DIMENSIONS:
240 x 300 x 75mm	310 x 245 x 85mm
GROSS WT:	NET WT:
2.0 kgs.	1.90 kgs.





Model No: KC-LFHD-50

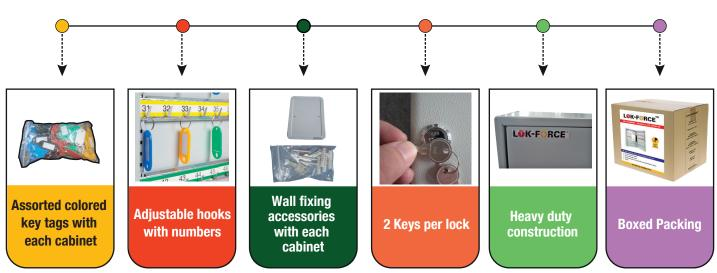
### Manufactured from SPCC cold rolled steel



## Heavy gauge steel construction cabinet

- > Scratch-resistant finish.
- > Full piano length hinge.
- Adjustable color coded hooks with numbers.
- 2 keys with each lock.

CABINET DIMENSIONS: 550 x 380 x 80mm	CARTON DIMENSIONS: 610 x 440 x 140mm
GROSS WT: 5.80 kgs.	NET WT: 5.60 kgs.





Model No: KC-LFHD-100

### Manufactured from SPCC cold rolled steel



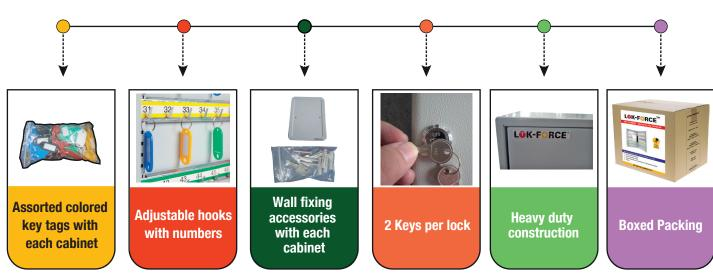
## Heavy gauge steel construction cabinet

- > Scratch-resistant finish.
- > Full piano length hinge.
- Adjustable color coded hooks with numbers.
- 2 keys with each lock.

CABINET CARTON
DIMENSIONS: DIMENSIONS:

550 x 380 x 80mm 610 x 440 x 140mm

GROSS WT: NET WT:
6.50 kgs. 6.20 kgs.





Model No: KC-LFHD-150

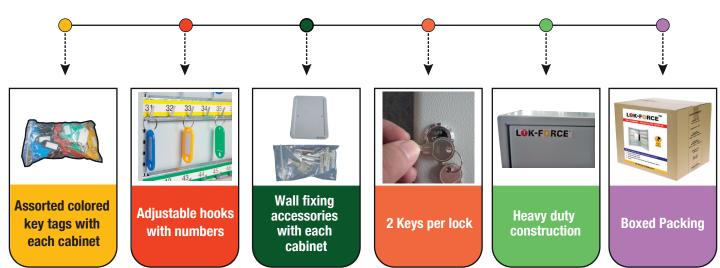
#### Manufactured from SPCC cold rolled steel



## Heavy gauge steel construction cabinet

- > Scratch-resistant finish.
- > Full piano length hinge.
- Adjustable color coded hooks with numbers.
- ≥ 2 keys with each lock.

CABINET DIMENSIONS: 380 x 550 x 140mm	CARTON DIMENSIONS: 440 x 610 x 200mm
GROSS WT: 8.10 kgs.	NET WT: 7.80 kgs.





Model No: KC-LFHD-200

#### Manufactured from SPCC cold rolled steel



# Heavy gauge steel construction cabinet

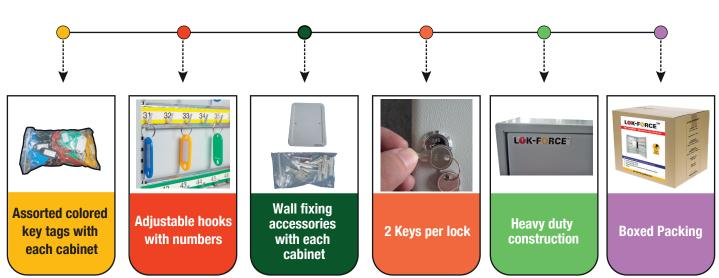
- > Scratch-resistant finish.
- > Full piano length hinge.
- Adjustable color coded hooks with numbers.
- 2 keys with each lock.

CABINET CARTON DIMENSIONS:

380 x 550 x 140mm 440 x 610 x 200mm

GROSS WT: NET WT:

9.6 kgs. 9.3 kgs.





Model No: KC-LFHD-300

#### Manufactured from SPCC cold rolled steel



## Heavy gauge steel construction cabinet

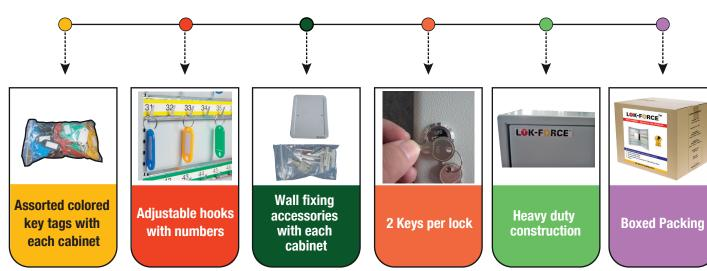
- > Scratch-resistant finish.
- > Full piano length hinge.
- Adjustable color coded hooks with numbers.
- > 2 keys with each lock.

CABINET CARTON DIMENSIONS:

550 x 380 x 205mm 620 x 430 x 280mm

GROSS WT: NET WT:

20.6 kgs. 20.1 kgs.





Model No: KC-LFHD-400

### Manufactured from SPCC cold rolled steel



## Heavy gauge steel construction cabinet

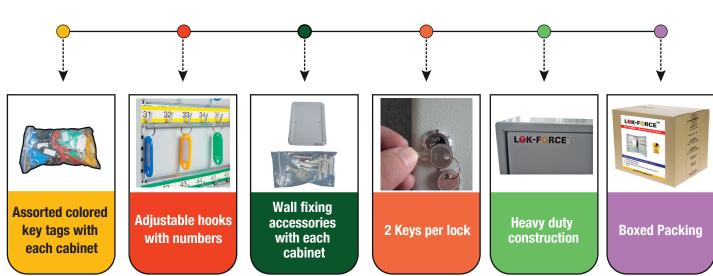
- > Scratch-resistant finish.
- > Full piano length hinge.
- Adjustable color coded hooks with numbers.
- 2 keys with each lock.

CABINET CARTON DIMENSIONS:

730 x 550 x 140mm 790 x 610 x 200mm

GROSS WT: NET WT:

22.3 kgs. 21.8 kgs.





Model No: KC-LFHD-600

#### Manufactured from SPCC cold rolled steel



## Heavy gauge steel construction cabinet

- > Scratch-resistant finish.
- > Full piano length hinge.
- Adjustable color coded hooks with numbers.
- 2 keys with each lock.

CABINET CARTON DIMENSIONS: 730 x 550 x 205mm 790 x 610 x 265mm

GROSS WT: NET WT: 30.7 kgs. 30.2 kgs.









2 Keys per lock



Heavy duty construction



**Boxed Packing** 



─ Model No: KC-LFHD-1170 —

### Manufactured from SPCC cold rolled steel



## Heavy gauge steel construction cabinet

- > Scratch-resistant finish.
- > Full piano length hinge.
- Adjustable color coded hooks with numbers.
- 2 keys with each lock.

CABINET CARTON DIMENSIONS:

1300 x 730 x 250mm 1360 x 790 x 310mm

GROSS WT: NET WT:

51.40 kgs. 50.40 kgs.









2 Keys per lock



Heavy duty construction



**Boxed Packing** 



## **40 DIGITAL KEY CABINET - FEATURES**

- Model No: KC-LFDKC-40

### Manufactured from SPCC cold rolled steel





- Heavy gauge steel construction cabinet
  - Scratch-resistant finish.
- 2 Override Keys with each cabinet.
- > Full piano length hinge.
- Batteries not included.

CARTON
DIMENSIONS:
550 x 630 x 370mm

NET WT:
2.20 kgs.

CABINET
DIMENSIONS:
270 x 308 x 65mm

GROSS WT:
2.40 kgs.











## **60 DIGITAL KEY CABINET - FEATURES**

Model No: KC-LFDKC-60

### Manufactured from SPCC cold rolled steel



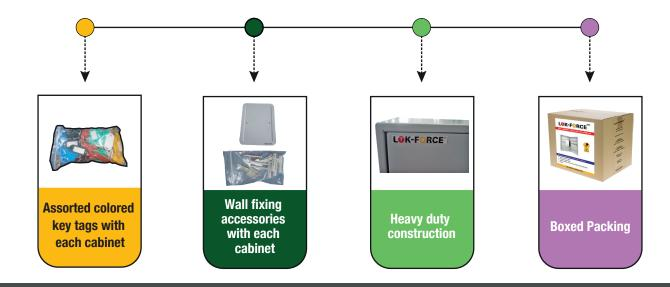


- Heavy gauge steel construction cabinet
  - > Scratch-resistant finish.
- 2 Override Keys with each cabinet.
- > Full piano length hinge.
- Batteries not included.

CARTON
DIMENSIONS:
440 x 385 x 495mm

NET WT:
3.0 kgs.

CABINET DIMENSIONS: 432 x 330 x 65mm GROSS WT:





## **120 DIGITAL KEY CABINET - FEATURES**

Model No: KC-LFDKC-120

### Manufactured from SPCC cold rolled steel





- Heavy gauge steel construction cabinet
  - > Scratch-resistant finish.
- 2 Override Keys with each cabinet.
- > Full piano length hinge.
- Batteries not included.

CARTON
DIMENSIONS:
455 x 440 x 500mm

NET WT:
3.10 kgs.

CABINET DIMENSIONS: 375 x 432 x 65mm GROSS WT:









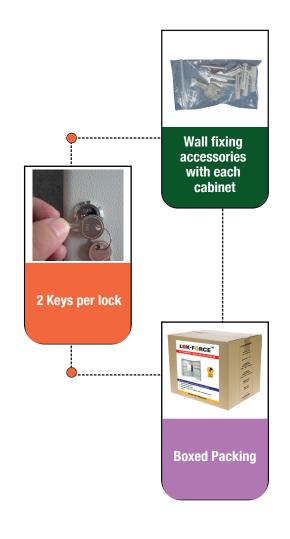


## **SUGGESTION BOX**

Model No: CAB-SB

#### Manufactured from SPCC cold rolled steel





### Heavy gauge steel construction cabinet

- > Scratch-resistant finish.
- > 2 keys with each lock.

CABINET DIMENSIONS: 215 x 185 x 150mm	CARTON DIMENSIONS: 208 x 170 x 234mm
GROSS WT: 1.60 kgs.	NET WT: 1.50 kgs.

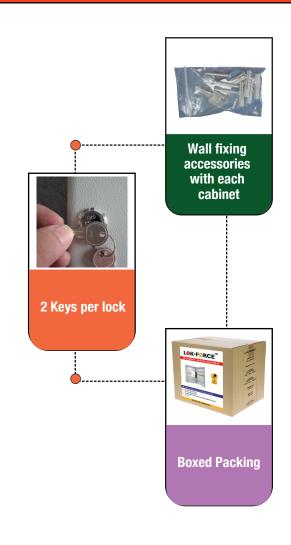


## **EMERGENCY KEY CABINET**

Model No: KC-LFEKC-3

### Manufactured from SPCC cold rolled steel





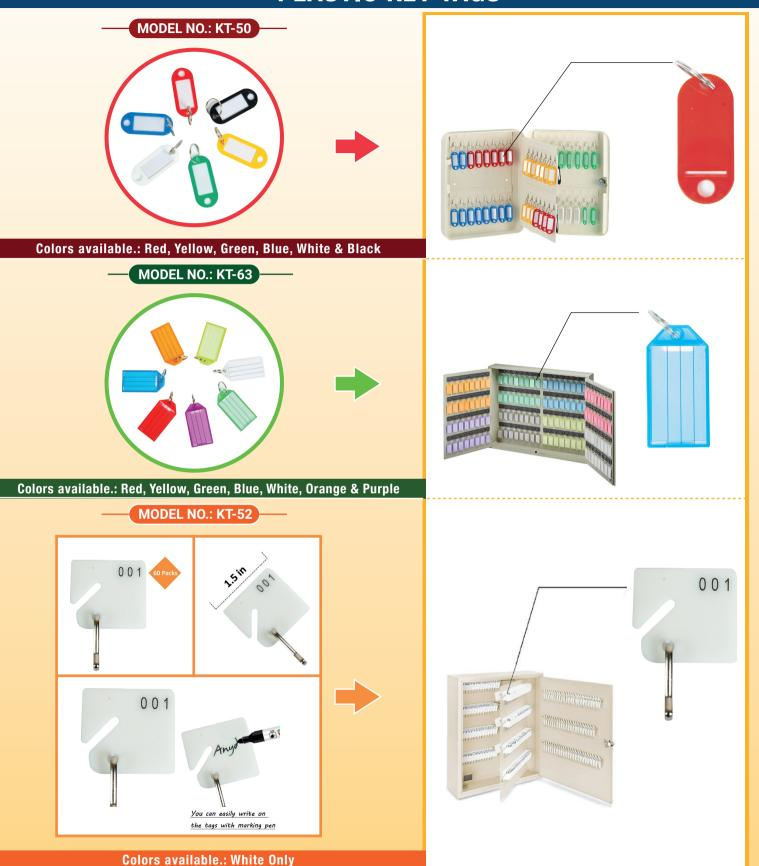
### Heavy gauge steel construction cabinet

- > Scratch-resistant finish.
- 2 keys with each lock.

CABINET DIMENSIONS: 120 x 150 x 80mm	No. of key hooks:
GROSS WT: 0.60 kgs.	NET WT: 0.55 kgs.



## **PLASTIC KEY TAGS**



### LOTO SAFETY REQUISITES TRADING L.L.C.

Landline: +971-4-4539779 DUBAI - UAE Qaid Zohar: +971-50-5843270 Yusufi F: +971-55-9020526